

MONTHLY INVESTMENT REPORT (unaudited)


December 31, 2013

HARRIS COUNTY DEPARTMENT OF EDUCATION (HCDE)

and

HCDE PUBLIC FACILITY CORPORATION (PFC)





## MONTHLY INVESTMENT REPORT (unaudited) PURPOSE OF REPORT

- State compliance with state law, HCDE policy and investment strategy.
   Texas Government Code, Section 2256, <u>Public Funds Investment Act</u>; and HCDE CDA (LEGAL) and CDA (LOCAL), <u>Other Revenues: Investments</u>
- Describe investment position at report date.
   HCDE Portfolio by Investment Type
   PFC Portfolio by Investment Type
- State account or fund for each investment asset.
   HCDE Investment Earnings Reports
   PFC Investment Earnings Reports
- State book and market value for each investment asset at beginning and end of the period [quarter].
   HCDE Inventory Report
   PFC Inventory Report
- Present a summary statement for each pooled fund group, including beginning market value; additions and changes to market value during the period [quarter]; and ending market value.

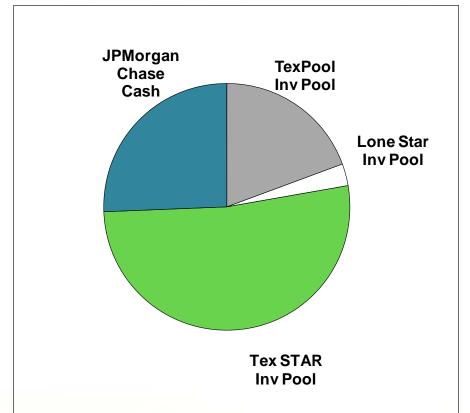
HCDE Inventory Report PFC Inventory Report

### MONTHLY INVESTMENT REPORT (unaudited) INVESTMENTS BY FUND BY TYPE AT December 31, 2013



INVESTMENT TYPE	(a) GENERAL FUND	(b) RETIREMENT LEAVE FUND	(c) AGENCY FUNDS	(d) TOTAL HCDE (a) + (b) + (c)	(e) PUBLIC FACILITY CORP	(f) TOTAL FUNDS (d) + ( e)
Lone Star Investment Pool	502,036	<del>-</del>	-	502,036	-	502,036
TexPool Investment Pool	2,528,231	866,040	-	3,394,271	-	3,394,271
TexSTAR Investment Pool	13,206,286	-	-	13,206,286	-	13,206,286
Bank-Cash	3,411,283	_	29,835	3,441,118	1,021,733	4,462,851
Totals:	19,647,836	866,040	29,835	20,543,711	1,021,733	21,565,444

# MONTHLY INVESTMENT REPORT (unaudited) HCDE Portfolio by Investment Type at December 31, 2013 \$20,543,711



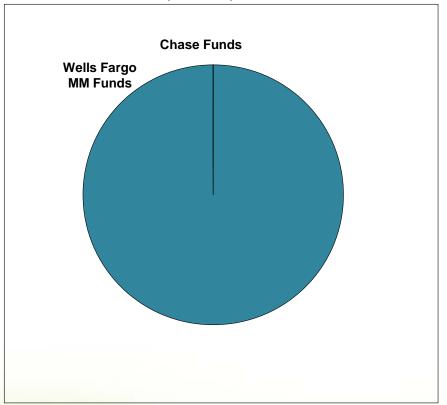
HCDE					
INVESTMENT TYPE	AMT INVESTED	% OF TOTAL			
Bank Money Market Fund Sweep	\$3,441,118	17%			
Investment Pools	\$17,102,593	83%			



### MONTHLY INVESTMENT REPORT (unaudited)

HCDE Portfolio by Investment Type at December 31, 2013





HCDE PFC					
INVESTMENT TYPE	AMT INVESTED	% OF TOTAL			
Bank Money Market Fund Sweep	\$1,021,733	100%			



## MONTHLY INVESTMENT REPORT (unaudited) Investment Portfolio Comparison

December 31, 2012 vs. December 31, 2013

	2012	2013	\$ CHANGE FROM A YEAR AGO *	% CHANGE FROM A YEAR AGO
HCDE:				
Lone Star Inv. Pool	501,675	502,036	\$361	0%
TexSTAR Inv. Pool	11,802,704	13,206,286	\$1,403,582	12%
TexPool Inv. Pool	3,392,026	3,394,271	\$2,245	0%
Bank – Sweep & Checking	3,630,250	3,441,118	(\$189,131)	-5%
Totals:	\$19,326,654	\$20,543,711	\$1,217,057	6%
HCDE PUBLIC FACILITY CORPORATION:	1,048,577	1,021,733	(\$26,844)	-2%
Totals:	\$ 20,375,231	\$ 21,565,444	\$1,190,213	4%

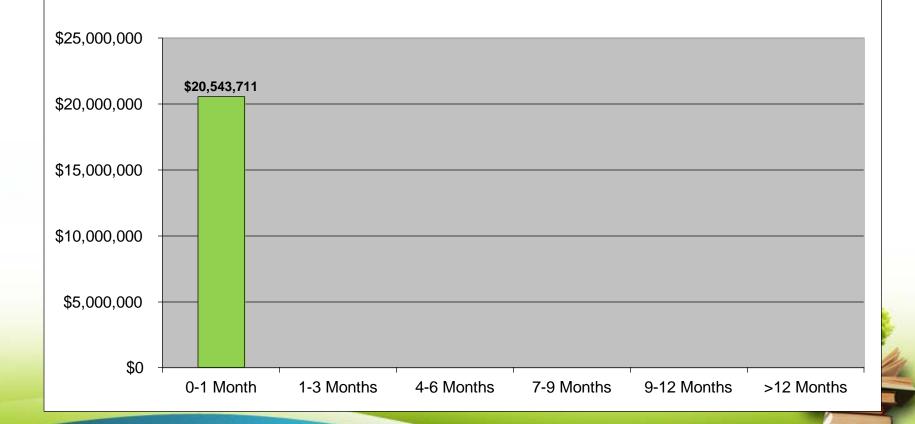
<sup>\*</sup> Note: This column is the comparison of the portfolio from one year ago to this year. The change represents the net additions, deletions, or withdrawals for the period.



#### **MONTHLY INVESTMENT REPORT (unaudited)**



General Fund Portfolio by Maturity Dates \$20,543,711 As of December 31, 2013



## MONTHLY INVESTMENT REPORT (unaudited) Investment Portfolio at December 31, 2013

HCDE: ■ Book Value	\$20,543,711
■ Market Value	\$20,543,711
Unrealized Gain/(Loss) *	(\$0)
Fiscal Year-to-Date Earnings, HCDE Funds:	\$2,329
HCDE PFC: ■ Book Value	\$1,021,733
■ Market Value	\$1,021,733
Unrealized Gain/(Loss) *	(\$0)
Fiscal Year-to-Date Earnings, HCDE PFC Funds:	\$0

\* The loss will not be realized if HCDE holds investments until maturity.

### MONTHLY INVESTMENT REPORT (unaudited) Summary Report at December 31, 2013

Beginning Book Value	\$19,194,265
Beginning Market Value	\$19,194,265
Beginning Weighted Average to Maturity	1 Day
iviaturity	T Day
Ending Book Value	\$20,543,711
Ending Market Value	\$20,543,711
Earnings for Period	\$495
Change in Book Value	\$1,349,446
Change in Market Value	\$1,349,446
Ending Weighted Average to Maturity	1 Day
Period Average Yield	0.035%
Period Average Benchmark **	0.066%

# MONTHLY INVESTMENT REPORT (unaudited) Investment Interest Rates and Yields Earned FY2012-13 Compared to FY2013-14

	BANK %		INV PO	OLS %	U S AGE	NCIES %	COMM P	APER %
	FY13	FY14	FY13	FY14	FY13	FY14	FY13	FY14
SEP	.01	.10	.0917	.0406	-	-	-	-
ОСТ	.01	-	.1018	.0407	-	-	-	-
NOV	-	-	.0918	.0406	-	-	-	-
DEC	-	-	.1016	.0304	-	-	-	-
JAN	-	-	.0810	-	-	-	-	-
FEB	ı	-	.0810	-	-	-	-	-
MAR	-	-	.1012	-	-	-	-	-
APR	-	-	.1011	-	-	-	-	-
MAY	-	-	.0610	-	-	-	-	-
JUN	-	-	.0610	-	-	-	-	A STATE OF THE PARTY OF THE PAR
JUL	-	-	.0510	-	<u>-</u>	-	-	
AUG	-	-	.0410					

## Q & A

\*\*\*

I certify that the foregoing information is true and accurate to the best of my knowledge.

/s/ Jesus Amezcua, Assistant Superintendent

/s/ Rosa Maria Torres, Chief Accounting Officer

/s/ Teresa Coronado, Budget Analyst

/s/ John Weber, Accounting, Reporting and Compliance Officer



